Solenoid Operated Valve.

2 Way N.C. Poppet - Size 10

D-HES2B



Up to 275 bar - 57 lpm

Operation

This is a solenoid operated 2 way normally closed poppet valve which is typically used to lock a load in position. When energised the poppet opens and releases the load from 1 to 2. De-energised the valve allows free flow from 2 to 1.

In the energised position it should be noted that 2 to 1 flow is restricted to only a pilot flow rate. If free flow is required in both directions when energised, valve type S2B should be used. This valve can also be used as a directional valve.

Symbol 1 1 2

Features

- Hardened parts for long life.
- Efficient wet-armature construction.
- Cartridges are voltage interchangeable.
- · Industry common cavity.
- Unitised, molded coil design.

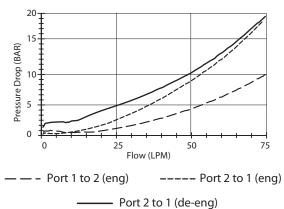


Uses "L" Coil.

- Continuous duty rated solenoid.
- Optional coil voltages and terminations.
- Optional "I" Coil: Weatherproof, Thermal, Shock, Immersion Safe.

Performance

32 cSt / 38°C.



Energisation Chart

Solenoid	Flow Direction	
	1→2	2→1
De-energised	Load holding	Free flow
Energised	Free flow	Free flow

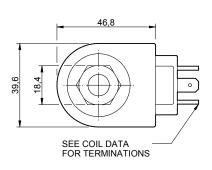
Specifications

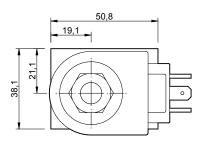
Nom. Flow (lpm)	57	
Max. pressure (bar)	275	
Internal Leakage (32 cSt)	0 to 0.25 cc/min	
Hydraulic oil	General purpose hydraulic fluid	
Viscosity Range	3 to 640 cSt	
Filtration	ISO 18/16/13	
Operating temp.	-40 to 120°C	
Voltage	DC / AC (see coil data page Coil-L)	
Cartridge Torque	68 Nm	
Coil Nut Torque	5 to 8 Nm	
Cavity	DE10-2 (see cavity data page CAV-DE10-2)	
Spare Seal Kit (Viton)	SK-DDEVHA	
Weight - Cartridge only	0.17 kg	
Weight - Cartridge + Coil	0.48 kg	
Weight - Cartridge + Coil + Body	0.71 kg (alum) 1.13 kg (steel)	

2 Way N.C. Poppet - Size 10

Dimensions

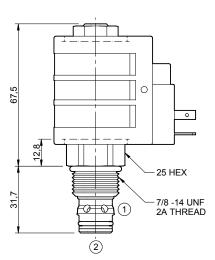
[mm]

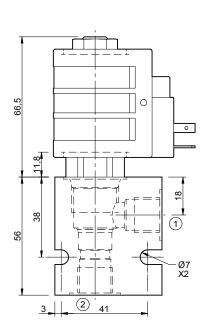


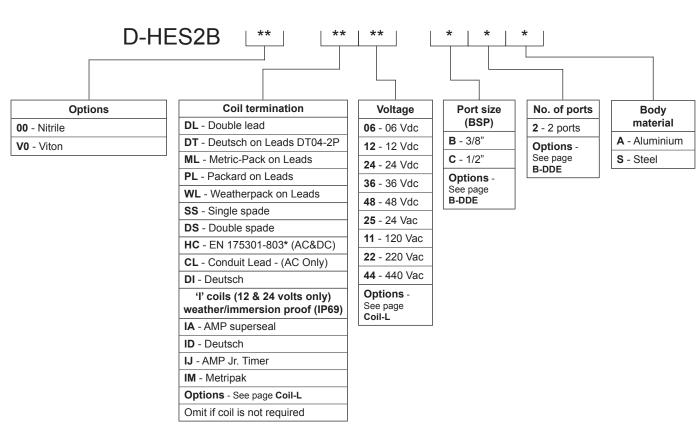


Coils can be fitted in any orientation.

Refer to data sheet Coil-L for coil options.







*Formerly DIN 43650 Hirschmann connector.